

Core indicators 2014-2021

Guidance document for programmes financed under the EEA and Norway Grants



Acknowledgements

This document provides guidance for Core output and outcome indicators for the EEA and Norway Grants 2014-2021. It was developed through a collaborative process by the Financial Mechanism Office and consultants from <u>Ecorys</u>. Valuable input, advice, feedback, and suggestions for the Guidance document were provided by the National Focal Points, Donor Programme Partners and International Partner Organisations.



Table of contents

List of Core Indicators for FM 14-21	5
I. Objectives and scope of the Indicator Guidance Document	7
II. Topics covered in this Guidance and reporting of indicators	8
III. Core Outcome Indicators	12
01. Number of jobs created	12
02. Number of new products/technologies developed	14
03. Number of registered applications for Intellectual Property Protection	15
04. Number of articles submitted to peer-reviewed publications	16
05. Share of target group favourable to gender equality	17
06. Number of beneficiaries of services provided or improved	19
07. Number of Roma reached by empowerment measures	21
08. Number of children and youth reached, at risk of early-school leaving	22
09. Number of young people aged 15-29 completing vocational education or work-based learning	24
10. Estimated annual CO₂ emissions reductions	26
11. Number of people engaged in civil society organisation activities	28
12. Number of unaccompanied asylum-seeking minors receiving services	30
13. Annual number of cases of domestic and gender-based violence officially reported	31
14. Number of national policies and laws influenced	32
15. Awareness of EEA and Norway Grants	33
IV. Core Output Indicators	34
16. Number of SMEs supported	34
17. Number of researchers supported	35
18. Number of professional staff trained	36
19. Number of awareness raising campaigns carried out	38
20. Number of civil society organisations directly funded	39
21. Number of apprentices supported	40
V. Bilateral outcome indicators	41
22. Level of trust between cooperating entities in Beneficiary States and Donor States	41
23. Level of satisfaction with the partnership	42
24. Share of cooperating organisations that apply the knowledge acquired from bilateral partnership	43
25. Number of joint articles submitted to peer-reviewed publications	44
26. Number of jointly registered applications for Intellectual Property Protection	45
27. Number of joint applications for further funding	46
28. Number of joint initiatives in a Beneficiary State or a Donor State, beyond the scope of the programn	าe47
29. Number of letters of intent on future collaboration	48
VI. Bilateral output indicators	49



30. Number of training courses co-organised by donor state and beneficiary state entities	49
31. Number of students from beneficiary states in exchanges	50
32. Number of staff from beneficiary states in exchanges	51
33. Number of students from donor states in exchanges	52
34. Number of staff from donor states in exchanges	53
35. Number of projects involving cooperation with a donor project partner	54
36. Number of international networks where partners from Beneficiary States and Donor States participate together	
VII. Annexes	56
Annex 1. Survey questionnaire for 'Share of target group favourable to gender equality'	56
Annex 2. Survey questionnaire for 'Awareness of EEA and Norway Grants'	58
Annex 3. Survey questionnaire for Bilateral outcome indicators:	61
VIII. Glossary	64





List of acronyms

BS	Beneficiary State
APR	Annual Programme Report
CO ₂	Carbon Dioxide
CoE	Council of Europe
CSO	Civil Society Organisation
DPP	Donor Programme Partner
dpp	donor project partner
DS	Donor State
EEA	European Economic Area
EUR	Euro
FMO	Financial Mechanism Office
FO	Fund Operator
IFR	Interim Financial Report
GHG	Greenhouse Gases
MoU	Memorandum of Understanding
NGO	Non-Governmental Organisation
NFP	National Focal Points
PA	Programme Area
РО	Programme Operator
PP	Project Promoters
SME	Small and medium sized enterprises
UAM	Unaccompanied asylum-seeking minors



List of Core Indicators for FM 14-21

Core Outcome Indicators

#	Indicator name	Disaggregation Categories
1	Number of jobs created	Gender, Age
2	Number of new products/technologies developed	
3	Number of registered applications for Intellectual Property Protection	
4	Number of articles submitted to peer-reviewed publications	
5	Share of target group favourable to gender equality	Gender, Roma
6	Number of beneficiaries of services provided or improved	Gender, Roma
7	Number of Roma reached by empowerment measures	Gender
8	Number of children and youth reached, at risk of early-school leaving	Gender, Roma
9	Number of young people aged 15-29 completing vocational education or work-based learning	Gender, Roma
10	Estimated annual CO2 emissions reductions	
11	Number of people engaged in civil society organisation activities	Gender, Roma
12	Number of unaccompanied asylum-seeking minors receiving services	Gender
13	Annual number of cases of domestic and gender-based violence officially reported	Gender
14	Number of national policies and laws influenced	
15	Awareness of EEA and Norway Grants	

Core Output Indicators

16	Number of SMEs supported	
17	Number of researchers supported	Gender
18	Number of professional staff trained	Gender, Roma
19	Number of awareness raising campaigns carried out	



20	Number of civil society organisations directly funded	Working with Roma
21	Number of apprentices supported	Gender, Roma

Bilateral outcome indicators

22	Level of trust between cooperating entities in Beneficiary States and Donor States	
23	Level of satisfaction with the partnership	
24	Share of cooperating organisations who apply the knowledge acquired from bilateral partnership	Donor State
25	Number of joint articles submitted to peer-reviewed publications	Donor State
26	Number of jointly registered applications for Intellectual Property Protection	Donor State
27	Number of joint applications for further funding	Donor State
28	Number of joint initiatives in a Beneficiary State or a Donor State, beyond the scope of the programme	Donor State
29	Number of letters of intent on future collaboration	

Bilateral output indicators

30	Number of training courses co-organised by donor state and beneficiary state entities	
31	Number of students from beneficiary states in exchanges	Donor State
32	Number of staff from beneficiary states in exchanges	Gender, Donor State
33	Number of students from donor states in exchanges	Gender, Donor State
34	Number of staff from donor states in exchanges	Gender, Donor State
35	Number of projects involving cooperation with a donor project partner	Donor State
36	Number of international networks where partners from Beneficiary States and Donor States participate together	

I. Objectives and scope of the Indicator Guidance Document

This document provides guidance for Core output and outcome indicators (including Bilateral indicators) for the EEA and Norway Grants 2014-2021. It is intended to support the stakeholders involved in developing or managing EEA or Norway Grants funded Programmes – principally those programmes which are bound by the EEA and Norway Grants Regulations. Stakeholders include National Focal Points (NFP), Programme Operators (POs), Fund Operators (FOs), Project Promoters (PPs), and the Financial Mechanism Office (FMO).

The aim of this Guidance document is to operationalise the use of the EEA and Norway Grants 2014-2021 Core indicators and ensure consistency in the methods of collection, calculation of the achievements, reporting and aggregation of data among all 15 Beneficiary States and across all Programmes.

Core indicators measure aggregated results for specific areas of high political interest for donors. A core indicator can be sector-specific or cut across sectors. A core indicator must be applied to all programmes where it is relevant to use.

In addition to the detailed definitions for the Core indicators, guidance is provided on the mode of data collection and analysis, setting baseline and target values, frequency of reporting and data aggregation at various levels. In the case of indicators where data is to be collected through surveys, further guidance on the content of the surveys and suggested templates are provided (in the Annexes) to ensure a common approach.

This Core Indicator Guidance is closely linked to the established monitoring procedures under the EEA and Norway Grants 2014-2021. It should be read in conjunction with the <u>EEA Grants Regulation</u> and <u>Norway Grants Regulation</u>, the <u>Results Guideline</u>, and the Results Reporting Guide. The Regulations and the Results Guideline take precedence over this guidance in case of any inconsistencies.



II. Topics covered in this Guidance and reporting of indicators

For each indicator, the following information is provided in this Guidance:

Definition	Provides full definition of the indicator as used by the FMO
Unit of measurement	The unit in which the indicator is expressed, e.g. "Number", "Percentage", "Scale (1-7)"
Who should collect the data	Indicates the entity/institution that should collect data and report on the indicator
Source of verification	Primary source of data on the indicator values. This data should be available if required, for example, for monitoring purposes, but does not need to be reported to the FMO.
Data collection and analysis	Provides recommendations on how the data is to be collected and analysed, in most cases by the PO or, where applicable, the FO.
Frequency of reporting	How often the indicator should be reported. This can be semi- annually (APRs and September IFRs), annually (APR), start point- endpoint of the programme, or may be another frequency of reporting as set out in the Programme Agreement for each programme.
Method of calculating the indicator values (baseline, achievement, and target)	Describes how the baseline, achievement and target values should be established, for each indicator. For all output indicators the baseline value should be set to '0'. Guidance on how the baseline year should be established is also provided. Target value is usually established based on the guidance provided in the Results Guideline, allocated budgets and programme objectives.
	Guidance is provided on the reporting of disaggregated data, for example disaggregation based on gender, age group, Roma. Disaggregation only applies to the achievement values of certain indicators. Specific guidance is provided per indicator.

Reporting of core indicators:

The achievement values for all indicators shall be reported directly into the FMO's monitoring and information system, usually via the Annual Programme Reports (APRs) or September Interim Financial Reports (IFRs). The baseline, target and achievement values for each indicator should be provided in the agreed unit of measurement.

Core indicators use one of the following units of measurement¹:

- Number
- Annual number
- Percentage
- Scale

Number:

The unit of measurement "Number" is used when the indicator reflects the count of all instances of a specific variable. For all core indicators expressed as numbers, baselines are set to zero.

When reporting indicators expressed in numbers, only the net achievements *for the reporting period* should be provided. For example, if 25 people are trained in 2018 and 50 people are trained in 2019, then reporting for calendar year 2019 should state that 50 people have been trained. The FMO reporting system will cumulate the achievements automatically.

For this unit of measurement, targets represent the *expected cumulative achievement* over the entire duration of the programme period.

Please see the example below.

	Baseline	Achievements		Repo	orting	Target
	2017	2018	2019	2018	2019	2024
Number of professionals trained	0	25	50	25	50	300

Annual number:

When reporting achievement for indicators expressed in annual numbers, only the achievement for the reporting year should be provided.

For this unit of measurement, targets represent the expected achievement *in the last year* of programme implementation.


	Baseline (2017)	Achievement 2018	Achievements	Target (2024)
Annual number of domestic and gender-based violence cases officially reported	700	710	725, 756, etc.	800

¹ A unit of measurement is a standard unit by means of which a quantity or quality of the measured variable is expressed.



Percentage:

A percentage is a ratio of two values expressed as a fraction of 100. The difference between the target and baseline values communicates the direction of change (e.g. having target lower than the baseline in case of a decrease). When reporting achievements for indicators expressed as percentage, both the numerator and the denominator should be reported (see figure to the right). For the indicator "Share of target group favourable to gender equality," the total number of people that comprise the



target group is the denominator, while the number of people favourable to gender equality (within the same target group) is the numerator.

Reporting the numerator and the denominator is not required for baseline and targets.

Scale:

The unit of measurement "Scale" is used when the value of an indicator is a number on a defined range. For example, the bilateral outcome indicator "Level of satisfaction with the partnership" is expressed as a number on a scale of 1 to 7, meaning that all the possible values of this indicator must be within this range.

Each number on the scale can be mapped to a qualitative description. For example:

No satisfaction	Very low level of satisfaction	Low level of satisfaction	Medium level of satisfaction	Medium to high level of satisfaction	High level of satisfaction	Very high level of satisfaction
1-1.4	1.5-2.4	2.5-3.4	3.5-4.4	4.5-5.4	5.5-6.4	6.5-7

The scale for the relevant core indicators is pre-set to 1-7. When reporting on indicators expressed as a scale, the achievement value will be the aggregate average of the survey responses for the reporting period. The baseline value will be determined by a survey at the start of the implementation period and the target value should be set to minimum 4.5 or an increase compared to baseline value if the latter exceeds 4.5.

Decimalisation:

In cases where the achievement, baseline or target value is not a whole number, up to 2 digits following the decimal mark may be reported. The EEA and Norway Grants use the dot (".") as a decimal mark – not the comma (",").

Reporting period

Achievements reported in the September IFR cover the period January-June of that year.

Achievements reported in the APR cover the period January-December of the previous calendar year.

For any indicators requiring semi-annual achievement reporting, both in the September IFR and the following APR, the achievements reported in the September IFR are to be included in the achievements reported in the next APR. For example:

	Achievements		Reporting	
	Jan-Jun 2019	Jul-Dec 2019	September IFR	APR submitted in
			2019	2020 (covering 2019)
Number of professionals trained	13	6	13	19

List of Programme Areas supported as defined in the 'Blue Book'2:

- 1. Business Development, Innovation and SMEs
- 2. Research
- 3. Education, Scholarships, Apprenticeships and Youth Entrepreneurship
- 4. Work-life balance
- 5. Social Dialogue Decent work
- 6. European Public Health challenges
- 7. Roma inclusion and empowerment
- 8. Children and Youth at risk
- 9. Youth participation in the Labour Market
- 10. Local Development and Poverty reduction
- 11. Environment and Ecosystems
- 12. Renewable Energy
- 13. Climate Change
- 14. Cultural heritage
- 15. Civil Society
- 16. Good governance
- 17. Human Rights
- 18. Asylum and migration
- 19. Correctional services
- 20. Police Cooperation
- 21. Rule of Law
- 22. Domestic and gender-based Violence
- 23. Disaster Prevention

Regional Funds: a new feature of the EEA and Norway Grants 2014-2021 is the establishment of regional funds to tackle youth unemployment (€65.5 million) and promote regional cooperation (€34.5 million).

_





III. Core Outcome Indicators

01. Number of jobs created

(May apply to the following <u>Programme areas (PA):</u> 1,2,3, 6, 8, 9, 10, 12, 14, 15, other relevant PAs and Regional Fund)

Definition:

All jobs (positions) supported or generated during programme implementation, irrespective of the duration and as a direct result of the EEA and Norway Grants support.

This includes staff with salaries paid for by the Grants at the PO/FO institution/organisation and in the Project Promoter

Fromoter.
Unit of measurement:
Number
Who should collect the data:
Project Promoters; Programme/Fund Operators.
Source of verification:
Payroll records

Data collection and analysis:

Programme/Fund Operators collect data provided by the Project Promoters on jobs (positions) created as a result of the EEA and Norway Grants support. Additional data on gender, age breakdowns is collected for the first jobholder only, at the time the position is filled (i.e. this information does not need to be constantly updated as the jobholder changes).

Each new position is reported only once. In case there are several employees with the same job title, each employee should be reported by adding numbers to the job title (for example – engineer 1, engineer 2 etc.)

Data should be collected and retained for the programme period allowing for the following breakdowns::

Job position	Gender*		Age*	
	М	F	Youth (15-29),	Adult (30 and above)
Job position 1				
Job position n				
Total				

^{*}boxes should be marked.

In some cases, Programme/Fund Operators may wish to keep data on job positions directly supported by the Grants (e.g. where salaries are paid wholly or partly from grant support) and those job positions where the salary is not supported by the Grants and the position is likely to continue after grant support has ended.

Frequency of reporting:

Semi-annually (in the APR and September IFR)

Method of calculating the indicator values (baseline, targets and achievements):

Baseline value is '0'. Baseline year is 'N/A'.

<u>Target value</u> is to be established based on the <u>Results Guideline</u> (historical trends, expert judgements, research findings, stakeholder expectations, achievement of similar programmes). The programme objectives, planned numbers of new job positions and financial resource allocated could also guide establishment of the target value.





Achievements data is reported as the sum of the job positions created. Each job position is reported only once (in the reporting period in which it was created). Data should be reported to the FMO with the following breakdowns, and stored in such a way that more detailed breakdowns can be requested if needed:

Gender	Total (number)	
Male (number)	Female (number)	

Age group	Total (number)	
Youths (15-29), number	Adults (30 and above), number	

Example:

Year 1:

Gender		Total
Male	Female	(number)
(number)	(number)	
8	11	19

Year 2:
Gende

Gender	Total	
Male (number)	Female	(number)
	(number)	
7	10	17

Age group	Total	
Youths (15- Adults (30		(number)
29), number	and above),	
	number	
14	5	19

Age group	Total	
Youths (15-29),	Adults (30 and	(number)
number	above),	
	number	
11	6	17

Year 1+Year 2

Gender		Total (number)
Male (number) Female (number)		
15	21	36

Age group		Total (number)
Youths (15-29), number Adults (30 and above), number		
25	11	36





02. Number of new products/technologies developed

(May apply to the following PA: 1, 2, other relevant)

Definition:

A single product (good or service) or single technology developed or <u>significantly improved</u> as a result of EEA and Norway Grants 2014-2021 support.

Unit of measurement:

Number

Who should collect the data:

Project Promoters; Programme/Fund Operators.

Source of verification:

Project Promoters' records

Data collection and analysis:

Programme/Fund Operators, on the basis of the Project Promoters' reports, collect information/documents on the number of new or significantly improved products or technologies developed as a result of EEA and Norway Grants 2014-2021 support.

Frequency of reporting:

Annually (in the APR)

Method of calculating the indicator values (baseline, targets and achievements):

Baseline value is '0'. Baseline year is 'N/A'.

<u>Target value</u> is to be established based on the <u>Results Guideline</u> (historical trends, expert judgements, research findings, stakeholder expectations, achievement of similar programmes). Allocated budgets and objectives set as well the experience from the previous programming period (if applicable) could also guide establishment of the target value.

<u>Achievements data</u> is reported in numbers of the new or significantly improved products and technologies developed, only once for the reporting period in which they are developed. Double counting of the already reported products or technologies should be avoided.





03. Number of registered applications for Intellectual Property Protection

(May apply to the following PA: 1, 2 or other relevant PA)

Definition:

A single application for registration of copyright, industrial design, trademark, patent or community design. The application should be made by a Project Promoter, or project partners, to a National Patent Office (of a Beneficiary State and/or a Donor State), or European Patent Office, or third countries' Patent Offices.

Unit of measurement:

Number

Who should collect the data:

Project Promoters; Programme/Fund Operators.

Source of verification:

Copies of filed application(s);

Registration acknowledgement from relevant Patent Office

Data collection and analysis:

Programme/Fund Operators, on the basis of the Project Promoters' reports, collect information/documents on the number of filed applications for registration of copyright, industrial design, trademark, patent or community design developed as a result of EEA and Norway Grants 2014-2021 support.

This indicator includes the following Bilateral outcome indicator <u>5</u> "Number of jointly registered applications for <u>Intellectual Property Protection</u>". The bilateral indicator is presented separately. However, the joint applications are included in the total number of applications.

Frequency of reporting:

Annually (in the APR)

Method of calculating the indicator values (baseline, targets and achievements):

Baseline value is '0'. Baseline year is 'N/A'.

<u>Target value</u> is to be established based on the <u>Results Guideline</u> (historical trends, expert judgements, research findings, stakeholder expectations, achievement of similar programmes). Allocated budgets and objectives set, as well as the experience from the previous programming period (if such exists) could also guide establishment of the target value.

<u>Achievements data</u> is reported in numbers based on the unique filed applications for registration of copyright, industrial design, trademark, patent or community design, only once for the reporting period in which the application is filed. Double counting of the already reported applications should be avoided.





04. Number of articles submitted to peer-reviewed publications

(May apply to the following PA: 2, Regional Fund or other relevant PA)

Definition:

A single article submitted for publication in a peer-reviewed journal. The article should be a direct result from the work done with the support of the EEA and Norway Grants 2014-2021. If submitted to several journals the article is counted only once.

Unit of measurement:

Number

Who should collect the data:

Project Promoters; Programme/Fund Operators.

Source of verification:

Proof of submission

Data collection and analysis:

Programme/Fund Operators, on the basis of the Project Promoters' reports, collect information/documents on the articles developed and submitted to peer-reviewed publications.

Frequency of reporting:

Annually (in the APR)

Method of calculating the indicator values (baseline, targets and achievements):

Baseline value is '0'. Baseline year is 'N/A'.

<u>Target value</u> is to be established based on the <u>Results Guideline</u> (historical trends, expert judgements, research findings, stakeholder expectations, achievement of similar programmes). Allocated budgets and the objectives set as well as experience from the previous programming period could also guide establishment of the target value.

<u>Achievements data</u> is reported in numbers based on the single articles submitted for publication in a peer-reviewed journal, only once for the reporting period in which they are submitted. Double counting of the already reported articles should be avoided.

This indicator includes the following Bilateral outcome indicator N4 'Number of joint articles submitted to peer-reviewed publications'. The bilateral indicator is presented separately; however the joint peer-reviewed articles are included in the total number of the peer-reviewed articles.





05. Share of target group favourable to gender equality

(May apply to the following PA: 4, 5, 10, 15, Regional Fund, other relevant)

Definition:

Percentage of the target group (those people whose attitudes the intervention aimed to change) with a favourable attitude to gender equality. The target group may be direct project participants, or in the case of wider campaigns, a segment of society targeted by the campaign. A sample of the target group may be used if the group is too large to survey all.

Unit of measurement:

Percentage

Who should collect the data:

Project Promoters; Programme/Fund Operators.

Source of verification:

Survey results

Data collection and analysis:

Survey among the target group is to be carried out by the Project Promoters based on a standard, anonymous survey questionnaire (Annex 1). It is up to the Project Promoter to decide how the information should be collected, for example in person, by telephone with the support of Computer-assisted telephone interviewing (CATI) or some other way. Two surveys are to be carried out - at the project start and at project completion.

Data should be collected and retained for the programme period so that disaggregation is available in the following breakdowns:

- Gender: male or female

- Self-identification: Roma (where possible)

Frequency of reporting:

Annually (in the APR)

Method of calculating the indicator values (baseline, targets and achievements):

<u>Baseline value</u> is the percentage of the identified target group(s) with a favourable attitude to gender equality, when the projects begin. The baseline is calculated on the basis of the surveys carried out by Project Promoters at the start of each project.

Baseline year is the year in which the first surveys are carried out – this should be the year in which the first project contracts are signed.

<u>Target value</u> is to be set taking into account the baseline situation and with a view to increase the percent of the target group who are favourable to gender equality, i.e. the target should be higher than the baseline.

Achievements data is reported on the basis of the figures collected at the end of each relevant project and

submitted to the PO in the projects' final reports. The PO should report the aggregated total of the numerator values and of the denominator values, where:

Numerator = total number of respondents favourable to gender equality.

Denominator = total number of respondents.

Formula:

$$\begin{array}{ccc}
 & & & \\
\hline
2 & & & \\
\hline
4 & & & \\
D & & & \\
\end{array}$$

where,

N = Numerator, D = Denominator, P = Percentage





Data should be reported to the FMO with the following breakdowns, and stored in such a way that more detailed breakdowns can be requested if needed:

Gender		Total
Male (number)	Female (number)	(number)

Self-identification		Total
Roma (number)	Other (number)	(number)





06. Number of beneficiaries of services provided or improved

(May apply to the following PA: 6, 7, 8, 9,10, 15, 18, 22, other PAs supporting service provision)

Definition:

A single direct beneficiary of services provided – these may be new, existing or improved services. This includes individuals who benefited from any kind of service (social services, health services, etc.) which has been provided with support from the EEA and Norway Grants 2014-2021. For instance, improved medical services provided with new equipment, hotlines on gender-based violence, legal advice or counselling services, day care services, reintegration services for ex-inmates, informal education, and women's shelters.

Double counting of participants in training should be avoided. Participants in training should be included in Core Output Indicator 3 (if relevant).
Unit of measurement:
Number
Who should collect the data:
Project Promoters; Programme/Fund Operators.
Source of verification:
Project Promoters records
Data collection and analysis:

Programme/Fund Operators, on the basis of the Project Promoters' reports, collect information/documents on the number of direct beneficiaries (individuals) who benefited from services provided with the support of EEA and Norway Grants. Each individual who benefited from services provided with the support of the EEA and Norway Grants 2014-2021 should be reported with an anonymous code set up by the Project Promoter. An individual may receive more than one service.

Data should be collected and retained for the programme period allowing for the following breakdowns:

Service(s)	Gend	der*	Self-identi	fication*
Provided	M	F	Roma	Other
	` '	`		

^{*}boxes should be marked.

Frequency of reporting:

Semi-annually (in the APR and September IFR)

Method of calculating the indicator values (baseline, targets and achievements):

Baseline value is '0'. Baseline year is 'N/A'.

Target value is to be established based on the Results Guideline (historical trends, expert judgements, research findings, stakeholder expectations, achievement of similar programmes). Allocated budgets and the objectives set as well as experience from the previous programming period could also guide establishment of the target value.

Achievements data is reported in numbers based on the individuals who benefited from services provided with the support of EEA and Norway Grants. The individuals should be reported only once for the reporting period. Data should be reported to the FMO with the following breakdowns, and stored in such a way that more detailed breakdowns can be requested if needed:





Gen	nder		Total
Mal	le (number)	Female (number)	(number)
Self	f-identification		Total
Ron	na (number)	Non-Roma (number)	(number)





07. Number of Roma reached by empowerment measures

(May apply to the following <u>PA</u>: 3, 6,7,8,9,10,14,15,21,22 or other relevant PAs)

Definition:

Number

A Roma person reached by empowerment measures, which include: facilitating access to/promoting fundamental rights (excluding service provision); stimulating participation in decision making; learning Romani; participating in cultural activities aimed at showcasing Roma culture or raising awareness of its value; learning/using advocacy techniques; economic empowerment such as increasing livelihood opportunities; increasing employability (excluding formal education); and specifically empowering Roma women and girls to assert their rights.

Double counting with service provision should be strictly avoided. Roma beneficiaries of services should be

Unit of measurement:	
disaggregated for Roma.	
included in the Core Indicator "Number of beneficiaries of services provided or improved" which is	

Who should collect the data:

Programme/Fund Operators; Project Promoters

Source of verification:

Project Promoters records;

Attendance sheets

Data collection and analysis:

Programme and Fund Operators, based on data provided in the Project Promoters' reports, collect information on the direct participants in supported activities and where relevant or applicable, a survey of the target group during project implementation regarding whether they have been reached by empowerment activities.

Frequency of reporting:

Annually (in the APR)

Method of calculating the indicator values (baseline, targets and achievements):

Baseline value is '0'. Baseline year is 'N/A'.

Target value is to be established based on the Results Guideline (historical trends, expert judgements, research findings, stakeholder expectations, achievement of similar programmes). Allocated budgets and the objectives set as well as experience from the previous programming period could also guide establishment of the target value.

Achievements data is reported in numbers based on the individuals who participate directly in projects. Data should be reported to the FMO with the following breakdowns:

Gender		Total
Male (number)	Female (number)	(number)





08. Number of children and youth reached, at risk of early-school leaving

(May apply to the following PA: 3, 6, 8, 9, 15 or other relevant PAs)

Definition:

A single child or youth (individuals aged up to 18) who takes part in measures/initiatives aimed at prevention of early school-leaving, supported by the EEA and Norway Grants 2014-2021.

Unit of measurement:

Number

Who should collect the data:

Project Promoters; Programme/Fund Operators.

Source of verification:

Project Promoters' records;

Attendance sheets

Data collection and analysis:

Programme/Fund Operators, on the basis of the Project Promoters' reports, collect information/documents on single persons aged up to 18 that took part in any initiative aimed at prevention of early school leaving.

Children/Youth at risk of early school leaving are to be defined by the PO/FO on a case by case basis depending on the situation in each Beneficiary State. Definition could include numerous risk factors such as exposure to poverty, social exclusion, discrimination of any kind i.e. children/youth minorities/immigrants, living below the poverty line in the respective Beneficiary State.

Each individual (child/youth) should be reported with an anonymous code set up by the Project Promoter. Data should be collected and retained for the programme period allowing for the following breakdowns:

Anonymous code	Gend	ler*	Self-identif	ication*
	М	F	Roma	Other
Code 1				
Code n				

^{*}boxes should be marked.

Frequency of reporting:

Annually (in the APR)

Method of calculating the indicator values (baseline, targets and achievements):

Baseline value is '0'. Baseline year is 'N/A'.

<u>Target value</u> is to be established based on the <u>Results Guideline</u> (historical trends, expert judgements, research findings, stakeholder expectations, achievement of similar programmes). Allocated budgets and the objectives set as well as experience from the previous programming period could also guide establishment of the target value.

<u>Achievements data</u> is reported in numbers based on the children or youths who took part in measures/initiatives aimed at prevention of early school-leaving. The individuals should be reported only once in the reporting period when they were involved in the respective measures/initiatives.

Data should be reported to the FMO with the following breakdowns, and stored in such a way that more detailed breakdowns can be requested if needed:





Gender		Total
Male (number)	Female (number)	(number)
Self-identification		Total
Roma (number)	Other (number)	(number)





09. Number of young people aged 15-29 completing vocational education or work-based learning

(May apply to the following PA: 3,9, Regional Fund or other relevant PAs)

Definition:

Individuals aged 15 to 29 who completed <u>vocational education and training</u> or <u>work-based learning</u>, supported through the EEA and Norway Grants 2014-2021.

Unit of measurement:

Number

Who should collect the data:

Project Promoters; Programme/Fund Operators.

Source of verification:

Project Promoters' records;

Vocational institutions' records;

Partner employers' records

Data collection and analysis:

Programme/Fund Operators, on the basis of the Project Promoters' reports, collect information/documents on persons engaged in vocational education or work-based learning. Each individual engaged in vocational education or work-based learning should be reported with an anonymous code set up by the Project Promoter.

Data should be collected and retained for the programme period allowing for the following breakdowns:

Anonymous code	Gend	ler*	Self-identif	ication **
	M	F	Roma	Other
Code 1				
Code n				

^{*}boxes should be marked

Frequency of reporting:

Annually (in the APR)

Method of calculating the indicator values (baseline, targets and achievements):

Baseline value is '0'. Baseline year is 'N/A'.

<u>Target value</u> is to be established based on the <u>Results Guideline</u> (historical trends, expert judgements, research findings, stakeholder expectations, achievement of similar programmes). Allocated budgets and the objectives set as well as experience from the previous programming period could also guide establishment of the target value.

<u>Achievements data</u> is reported in numbers based on the individuals aged 15 to 29 years completing vocational education and training or work-based learning. The individuals should be reported only once in the reporting period when they completed the vocational education and training or work-based learning.

Data should be reported to the FMO with the following breakdowns, and stored in such a way that more detailed breakdowns can be requested if needed:

Gender		Total
Male (number)	Female (number)	(number)

^{**} Self-identification may be via a survey, where appropriate.





Self-identification		Total
Roma (number)	Other (number)	(number)



10. Estimated annual CO₂ emissions reductions

(May apply to the following PA: 1, 11, 12, 13, other relevant)

Definition:

Total estimated reduction in greenhouse gas emissions (CO_2 and CO_2 equivalents of other greenhouse gases) due to EEA and Norway Grants 2014-2021 support.

Unit of measurement:

Annual number (Ton of CO₂ equivalent per year)

Who should collect the data:

Project Promoters; Programme/Fund Operators.

Source of verification:

Energy audit reports;

Energy certificates

Data collection and analysis:

Programme/Fund Operators collect data on the estimated CO₂ emissions per supported project, before project start and after project implementation. The estimated values are based on Project Promoters' reports/energy audits/other credible source. The data should be expressed in tons of CO₂ emissions equivalents per year. Some verification of estimated results may be required.

In case of *renewable energy production*, the target estimate is based on the expected amount of primary energy produced by supported facilities in an average year of production. Renewable energy production should replace non-renewable energy production. GHG impact of non-renewable energy is estimated through the Beneficiary State's total GHG emissions per unit of non-renewable energy production.

In case of *energy saving measures*, the target estimate is based on the expected amount of primary energy saved in a given year as a result of the project. GHG impact of non-renewable energy is estimated through the Beneficiary State's total GHG emissions per unit of non-renewable energy production³.

In both cases, all emissions of greenhouse gases (GHG) should be converted to CO₂ equivalents. The CO₂ emissions and the equivalents reductions should be estimated by energy auditors or based on energy audit certificates or other estimate as applicable, which follow established national methodologies for calculation of GHG emissions and their reporting to the EU or international agreed standards.

The methodologies applied should be explained and the source of data should be provided, at the project application stage and also in the final project report. The emissions factors to be utilised for estimating the reductions for different types of projects must be based on internationally agreed standards. An energy audit or energy certificate justifying the proposed measures, estimated renewable energy production and/or energy savings and corresponding CO₂ emission reductions will, unless otherwise agreed in the programme agreement, be required when submitting the project proposal. Funding for energy audits and energy monitoring may be made available through the programmes.

In case of *support to SMEs and large enterprises*, an energy audit is preferred to establish the estimated CO_2 emissions reductions. However, estimates of CO_2 emissions from a credible source, where there has been no energy audit may be accepted for SMEs. This could be for example estimates based on energy bills.

Verification of results: in the case of support to renewable energy and energy saving measures, the PO or a competent body (commissioned by the PO) will be required to carry out appropriate verification of estimated results. For large enterprises/SMEs receiving a significant amount of funding to carry out energy savings

³ Based on ERDF/Cohesion Fund guidance—EC, Guidance document on monitoring and evaluation, concepts and recommendations, 2014





measures, the FMO may require that an energy audit is carried out at the end of the project or other appropriate point. Funding may be made available for energy audits through individual programmes.

Frequency of reporting:

Annually in the APR, or as stated in the Programme Agreement. Supplementary results information, including contracted values (as opposed to achieved values), shall be described in the narrative part of the APR.

Method of calculating the indicator values (baseline, targets and achievements):

Baseline value at programme level is set at 0. This allows for ease of reporting and clarity of target values. However, the programmes will need to establish a baseline value *for each project* prior to support from the Grants, e.g. at project selection stage. This should be done on the basis of information provided by the Project Promoters on the CO_2 emissions status before project implementation, as reflected in the energy audits or certificates or other estimate as applicable. The baseline value for individual projects does not need to be reported to the FMO.

Baseline year (at programme level) is 'N/A'.

<u>Target value at programme level</u> will be a positive integer, i.e. the sum of estimated annual emissions reductions from supported projects for the entire lifetime of the project/investment. The target is to be established based on the amount of funding available and the type of interventions planned to reduce CO₂ emissions. When estimating the target value for energy efficiency measures, the following grant amount should be used as a basis: max 150 EUR per ton of CO₂ emissions equivalents reduced/avoided.

Achievements data is reported as the aggregated estimated CO_2 emissions reductions, for completed projects only, based on the figures submitted in the final project reports. The unit of measurement is tonnes of CO_2 eq. per year.



11. Number of people engaged in civil society organisation activities

(May apply to the following PA: 6,7,8,9,10, 11, 14, 15, 17, 19, 22, other relevant PAs, Regional Fund)

Definition:

Individuals who are involved with <u>CSO/NGO</u> activities e.g. as a direct target group for projects aiming to increase civic engagement, or as volunteers, external experts, trainers, lecturers, etc. where their involvement is supported by or is a result of EEA and Norway Grants 2014-2021 support. Any kind of support by the EEA and Norway Grants 2014-2021 (including travel cost, subsistence, fees, etc.) is acceptable with exception of salary costs⁴. Permanent Project Promoters/Project partners' staff shall **NOT** be counted.

Unit of measurement:
Number
Who should collect the data:
Project Promoters; Programme/Fund Operators.
Source of verification:
Project Promoters' records;
Attendance sheets;
Petition signatures
Date collection and englishes

Data collection and analysis:

Programme/Fund Operators, based on Project Promoters' reports, collect data on the number of individuals engaged in CSOs/NGOs activities, where their involvement is supported by or is result of the EEA and Norway Grants 2014-2021. Each individual should be reported with an anonymous code set up by the Project Promoter. Permanent Project Promoter/project partner staff numbers are NOT included.

Data should be collected and retained for the programme period allowing for the following breakdowns:

Anonymous code	Gender*		Self-identification *	
	M	F	Roma	Other
Code 1				
Code n				

^{*}boxes should be marked.

Frequency of reporting:

Annually (in the APR)

Method of calculating the indicator value (baseline and targets):

Baseline value is '0'. Baseline year is 'N/A'.

<u>Target value</u> is to be established based on the <u>Results Guideline</u> (historical trends, expert judgements, research findings, stakeholder expectations, achievement of similar programmes). Allocated budgets and the objectives set as well as experience from the previous programming period could also guide establishment of the target value.

<u>Achievements data</u> is reported in numbers based on the individuals who are involved with/engaged in CSOs'/NGOs' activities. The individuals should be reported only once in the reporting period when they stared their involvement.

Data should be reported to the FMO with the following breakdowns, and stored in such a way that more detailed breakdowns can be requested if needed:

⁴ In case salary is supported the individual should be counted under <u>Core Outcome indicator –Number of jobs created</u>.





Gender		Total
Male (number)	Female (number)	(number)
Self-identification		Total
Roma (number)	Other (number)	(number)





12. Number of unaccompanied asylum-seeking minors receiving services

(May apply to the following PA: 18, 15, other relevant PAs)

Definition:

<u>Unaccompanied asylum-seeking minors</u> (UAM) who benefit from housing/accommodation, health, education, legal, social, language or similar service, funded under the EEA and/or Norway Grants. An unaccompanied minor asylum seeker is a person under the age of 18 years, who comes without his/her parents or others with parental responsibility and applies for protection (asylum). In those programmes which also apply the Core Indicator "Number of beneficiaries of services provided or improved", the "Number of unaccompanied asylum-seeking minors receiving services" will be a subset of this.

I minors receiving services will be a subset of this.
Unit of measurement:
Number
Who should collect the data:
Project Promoters; Programme/Fund Operators
Source of verification:
Project Promoters' records

Data collection and analysis:

Programme/Fund Operators, based on Project Promoters' reports, collect data on the total number, gender and age of the unaccompanied asylum-seeking minors. Information on the type of services provided could be included in the APR.

Data should be collected and retained for the programme period allowing for the following breakdowns:

Anonymous code	Gender*		Age (completed years)
	M	F	
Code 1			
Code n			

^{*}boxes should be marked.

Frequency of reporting:

Annually (in the APR)

Method of calculating the indicator values (baseline, targets and achievements):

Baseline value is '0'. Baseline year is 'N/A'.

<u>Target value</u> is to be established based on the <u>Results Guideline</u> (historical trends, expert judgements, research findings, stakeholder expectations, achievement of similar programmes). Allocated budgets and the objectives set as well as experience from the previous programming period could also guide establishment of the target value.

<u>Achievements data</u> is reported in numbers based on the unaccompanied minors who received services in the reporting period.

Data should be reported to the FMO with the following breakdowns, and stored in such a way that more detailed breakdowns can be requested if needed:

Gender	Total number of all	
Total number of male UAMs	Total number of female UAMs	UAMs





13. Annual number of cases of domestic and gender-based violence officially reported

(May apply to the following PA: 15, 20, 22, other relevant PAs)

Definition:

Reported cases of <u>domestic and gender based violence</u> in the geographical areas of the relevant intervention funded under the EEA and/or Norway Grants. Cases should have been reported to the police.

Unit of measurement:

Annual number

Who should collect the data:

Project Promoters; Programme/Fund Operators.

Source of verification:

Official police records

Data collection and analysis:

Programme/Fund Operators, based on Project Promoters' reports, collect and aggregate data on number of cases officially reported in the intervention areas. If two or more projects carry out an intervention in the same geographical area, the PO/FO needs to make sure that data is not double counted when reported to the FMO. In order to avoid double counting, Project Promoters should submit data (to the PO/FO) on reported cases of domestic and gender-based violence per police jurisdiction the project operated in.

Frequency of reporting:

Annually (in the APR)

Method of calculating the indicator values (baseline, targets and achievements):

<u>Baseline value</u> is the value for the year in which the first project contracts are signed. Baseline values derive from the geographical area(s) of the planned interventions (projects) – this means that the baseline will not be known until the projects are selected. The baseline data will need to be updated until all relevant projects are selected.

<u>Target value</u> is to be established taking into account the baseline situation, as well as the <u>Results Guideline</u> (historical trends, expert judgements, research findings, stakeholder expectations, achievement of similar programmes). Allocated budgets and the objectives set as well as experience from the previous programming period could also guide establishment of the target value.

<u>Achievements data</u> is reported in numbers based on the officially reported cases of domestic and gender-based violence in the geographical areas of the relevant interventions (projects).

Data should be reported to the FMO with the following breakdowns (where this data is available):

Gender of the victim		Total
Male (number)	Female (number)	(number)





14. Number of national policies and laws influenced

(PA: All programme areas)

Definition:

Influence over existing policy development, new policy initiatives, policy updates or policies reformed. The policy should be issued by a government department, or other public sector body with a national remit. "Laws" refers to national legislation that is adopted or enacted, as well as proposals for new legislation introduced. Influence over operational guidelines is not included in this indicator.

The influence may be exerted by directly working with relevant public sector bodies, via input to public or stakeholder consultations, via actively promoting the use of research or evidence, via lobbying or via campaigns and advocacy initiatives. Influence may be exerted by a single organisation or by a coalition/network of organisations working together.

Unit of measurement:

Number

Who should collect the data:

Project Promoters; Programme/Fund Operators.

Source of verification:

Formal responses, acknowledgement of input to consultations;

Informal feedback;

Survey responses

Data collection and analysis:

Programme/Fund Operators, based on Project Promoters' reports, collect data on the number of national policies and laws influenced by activities supported by the EEA and Norway Grants 2014-2021. The influence may be recorded via self-reporting based on evidence logs kept by project promoters.

Frequency of reporting:

Annually (in the APR)

Method of calculating the indicator values (baseline, targets and achievements):

Baseline value is '0'. Baseline year is 'N/A'.

<u>Target value</u> is to be established taking into account the baseline situation, as well as the <u>Results Guideline</u> (historical trends, expert judgements, research findings, stakeholder expectations, achievement of similar programmes). Allocated budgets and the objectives set as well as experience from the previous programming period could also guide establishment of the target value.

<u>Achievements data</u> is reported in numbers based on the laws and policies influenced. Policies and laws should be enacted or adopted to be counted.





15. Awareness of EEA and Norway Grants

(May apply to Beneficiaries' Communication Strategies or plans, Regional Fund)

Definition:

The percentage of the general public (18+ years) who show awareness of the existence of the EEA and Norway Grants – including the contribution made available by the donor countries (Iceland, Liechtenstein and Norway) to relevant sectors. The indicator monitors the level of awareness of the EEA and Norway Grants as a whole and the role played by the donors, rather than awareness of specific programmes or projects financed through the Grants.

Data is to be collected via a survey, including a question on the source of awareness (communication channels).

Who should collect the data:

NFPs in accordance with the Regulation, through commissioning a standard survey

Unit of measurement:

Percentage

Source of verification:

Survey results

Data collection and analysis:

Survey of awareness among a sample of the general public (18+ years) at national level based on a standard survey questionnaire (See Annex 2). The survey should be carried out/ commissioned by the required NFPs. Two surveys are to be carried out:

- Baseline survey to be carried out as soon as possible after MoU signature and in any case no later than 1 year after MOU signature.
- Second survey to be carried out by the end of the last year of the implementation period.

NFPs may also like to consider collecting additional data on age categories, gender of respondents, geographic location, target groups for their communication strategies, although this information is not required by the FMO.

Frequency of reporting:

Start point-End point of the whole implementation period FM 14-21.

Method of calculating the indicator values (baseline, targets and achievements):

<u>Baseline value</u> is calculated on the basis of a survey carried out among general public (18+) commissioned by the NFP as soon as possible after MoU signature. Baseline year is the year in which the survey was carried out.

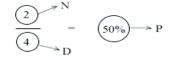
<u>Target value</u> is to be set with a view to strengthening awareness of the EEA and Norway Grants during the programme implementation, i.e. the target should be higher than the baseline.

Achievements data is based on results of the second survey.

Data is provided as follows:

Numerator: Numbers of respondents that are aware of the EEA and Norway Grants.

Formula:



where, N = Numerator, D = Denominator, P = Percentage

Denominator: Total number of respondents.

The percentage of the respondents who are deemed to be aware of the EEA and Norway Grants is calculated as: the ratio between the respondents who answered positively to any of the questions 2, 4 or 5 and the total number of respondents multiplied by 100.





IV. Core Output Indicators

16. Number of SMEs supported

(May apply to the following PA: 1, 2, 3, 12, 14 or other relevant)

Definition:

SMEs that are financially supported in the role of Project Promoter or project partner in projects funded with EEA and Norway Grants 2014-2021 support.

Micro enterprises with employees fewer than 10 employees and whose annual turnover and/or annual balance sheet total does not exceed EUR 2 million, should also be counted within this indicator.

Unit of measurement:

Number

Who should collect the data:

Project Promoters; Programme/Fund Operators

Source of verification:

Copies of contracts signed with Project Promoters;

Project Promoters' reports, partnership agreements

Data collection and analysis:

POs/FOs collect data on the SMEs that receive financial support in the role of Project Promoter or project partner based on the signed contracts and the partnership agreements. A single SME could be supported more than once within the programme implementation period, e.g. if the support is given under different outputs.

Frequency of reporting:

Semi-annually (in the APR and September IFR)

Method of calculating the indicator values (baseline, targets and achievements):

Baseline value is '0'. The baseline year is N/A.

<u>Target value</u> is to be established based on the <u>Results Guideline</u> (historical trends, expert judgements, research findings, stakeholder expectations, achievement of similar programmes) as well as on the programme objectives and allocated financial resources.

Achievements are reported based on the number of SMEs/micro enterprises financially supported.





17. Number of researchers supported

(May apply to the following PA: 1, 2, 3, Regional Fund, other relevant)

Definition:

A researcher (PhD student, post-doctoral researcher or other person who carries out academic or scientific research) receiving support by the EEA and Norway Grants 2014-2021. The support could be in any form - training, participation in seminars or conferences, scholarship, salary, grant, etc.

Unit of measurement:
Number
Who should collect the data:
Project Promoters; Programme/Fund Operators.
Source of verification:
Project Promoters' records

Data collection and analysis:

Programme/Fund Operators collect information on the researchers supported by the EEA and Norway Grants based on the data provided in the Project Promoter'/FO's s reports. Each supported researcher should be reported with his/her anonymous code set up by the Project Promoter in order to provide unique identification.

Data should be collected and retained for the programme period allowing for the following breakdowns:

Supported researcher	Gender*		
	M	F	
Anonymous code 1			
Anonymous code n			

^{*}boxes should be marked.

Frequency of reporting:

Semi-annually (in the APR and September IFR)

Method of calculating the indicator values (baseline, targets and achievements):

Baseline value is '0'. Baseline year is N/A.

<u>Target value</u> is to be established based on the <u>Results Guideline</u> (historical trends, expert judgements, research findings, stakeholder expectations, achievement of similar programmes). Allocated budgets and the objectives set as well as experience from the previous programming period could also guide establishment of the target value.

<u>Achievements data</u> is reported in numbers based on the researchers supported. The individuals should be reported only once in the reporting period.

Data should be reported to the FMO with the following breakdowns:

Gender		Total
Male (number)	Female (number)	(number)





18. Number of professional staff trained

(May apply to the following PA: 3, 4, 5, 6, 8, 9,10,14, 15, 16,19, 20, 21,22, 23 plus other PAs supporting training, Regional Fund, other relevant)

Definition:

A single person with education level 3 according to the <u>European Qualification Framework</u> (secondary education), or above this level, who has completed training implemented with the EEA and Norway Grants 2014-2021 support.

The indicator wording can be adjusted to reflect the specific types of professional staff trained e.g. judges, prison officers, teachers, nurses.

officers, teachers, nurses.
Unit of measurement:
Number
Who should collect the data:
Project Promoters; Programme/Fund Operators.
Source of verification:
Project Promoters' records;
Attendance sheets

Data collection and analysis:

Programme/Fund Operators collect information on the trained professional staff based on the data provided in the Project Promoter's reports. Each trainee should be reported with his/her anonymous code set by Project Promoter in order to provide unique identification.

Data should be collected and retained for the programme period allowing for the following breakdowns:

Anonymous code of the	Gender	*	Self-identif	ication*
trainee	M	F	Roma	Other
Code 1				
Code n				

^{*}boxes should be marked.

Frequency of reporting:

Semi-annually (in the APR and September IFR)

Method of calculating the indicator values (baseline, targets and achievements):

Baseline value is '0'. Baseline year is N/A.

<u>Target value</u> is to be established based on the <u>Results Guideline</u> (historical trends, expert judgements, research findings, stakeholder expectations, achievement of similar programmes). Allocated budgets and the objectives set as well as experience from the previous programming period could also guide establishment of the target value.

<u>Achievements data</u> is reported in numbers based on the professional staff trained. The individuals should be reported only once in the year/reporting period when the training was completed.





Gender		Total
Male (number) Female (number)		(number)
Self-identification		Total
Roma (number)	Other (number)	(number)





19. Number of awareness raising campaigns carried out

(May apply to the following PA: 4, 5, 6, 7, 8, 11, 12, 13, 15, 16, 17, 18, 20, 21, 22, 23, other relevant)

Definition:

<u>Awareness raising campaigns</u> implemented as part of the implementation of EEA and Norway Grants 2014-2021 programmes or projects.

Unit of measurement:

Number

Who should collect the data:

Project Promoters; Programme/Fund Operators.

Source of verification:

Project Promoters' records;

Audio/video/print material produced as part of the campaign

Data collection and analysis:

Programme/Fund Operators, based on the Project Promoters' reports, collect data on the number of awareness rising campaigns implemented in each funded project. This should include campaigns on discrimination against minority groups, such as Roma, where applicable.

Programme/Fund Operators should also count their own information campaigns (if any) separately and add them to the number of campaigns organised/implemented by the Project Promoters.

Frequency of reporting:

Semi-annually (in the APR and September IFR)

Method of calculating the indicator values (baseline, targets and achievements):

Baseline value is '0'. Baseline year is N/A.

<u>Target value</u> is to be established based on the planned awareness raising campaigns per project and the number of projects to be funded per Programme Area.

<u>Achievements data</u> is recorded as numbers of the awareness raising campaigns carried out during the reporting period. It should be possible to disaggregate the data by campaigns on discrimination against minority groups, such as Roma where applicable.



20. Number of civil society organisations directly funded

(May apply to the following PA: 1, 5, 6, 11, 14, 15, 16, 17, 14 and others with small grant schemes for NGOs)

Definition:

NGO or CSO registered as non-government organisations as per the national legislation of each individual Beneficiary State, which received financial support from EEA and Norway Grants, as Project Promoter or project partner.

Unit of measurement:

Number

Who should collect the data:

Project Promoters; Programme/Fund Operators

Source of verification:

Copies of contracts concluded with Project Promoters;

Partnership agreements between Project Promoter and project partners

Data collection and analysis:

Programme/Fund Operators/Project Promoters collect data on NGO/CSO that directly benefited from EEA and Norway Grants as Project Promoter or project partner based on the concluded project contracts and partnership agreements. One NGO/CSO could be supported more than once within the programme implementation period, e.g. if the support is given under different outputs.

Data should be collected and retained for the programme period allowing for the following breakdowns:

Name of NGO/CSO	Registration/	NGO/CSO wo	orking
	identification Code	with Roma*	
		Yes	No
Name 1	Code 1		
Name n	Code n		

^{*}boxes should be marked

Frequency of reporting:

Semi-annually (in the APR and September IFR)

Method of calculating the indicator values (baseline, targets and achievements):

Baseline value is '0'. Baseline year is N/A.

<u>Target value</u> is to be established based on the <u>Results Guideline</u> (historical trends, expert judgements, research findings, stakeholder expectations, achievement of similar programmes). Allocated budgets, objectives set and expected number of projects of NGOs/CSOs to be funded per Programme Area could also guide establishment of the target value.

<u>Achievements data</u> is reported based on the numbers of NGOs/CSOs financially supported.

NGO/CSO		Total (number)
NGO/CSO working	NGO/CSO not working with	
with Roma (number)	Roma (number)	





21. Number of apprentices supported

(May apply to the following PA: 3, 5, 9, 14, Regional Fund or other relevant PAs)

Definition:

Individuals engaged in an apprenticeship, supported through the EEA and Norway Grants 2014-2021.

Unit of measurement:

Number

Who should collect the data:

Project Promoters; Programme/Fund Operators.

Source of verification:

Project Promoters' records;

Partner employers' records

Frequency of reporting:

Semi-annually (in the APR and September IFR)

Method of calculating the indicator values (baseline, targets and achievements):

Baseline value is '0'. Baseline year is N/A.

<u>Target value</u> is to be established based on the <u>Results Guideline</u> (historical trends, expert judgements, research findings, stakeholder expectations, achievement of similar programmes). Allocated budgets and the objectives set as well as experience from the previous programming period could also guide establishment of the target value.

Achievements data is reported in numbers based on the apprenticeship positions supported. The individuals should be reported only once for the reporting period when they were engaged in apprenticeship. Data should be reported to the FMO with the following breakdowns, and stored in such a way that more detailed breakdowns can be requested if needed:

Gender		Total
Male (number)	Female (number)	(number)
Self-identification		Total
Roma (number)	Other (number)	(number)



V. Bilateral outcome indicators

22. Level of trust between cooperating entities in Beneficiary States and Donor States

(PA: all programme areas)

Definition:

'Level of trust' is defined as the extent to which entities which participate in bilateral projects (Project Promoters and donor state project partners) perceive they can rely on each other for the successful implementation of common initiatives reaching project objectives.

Activities financed by the funds for bilateral relations are **NOT** included in estimation of this indicator.

Who should collect the data:

FMO

Unit of measurement:

Individual responses on a scale 1-7 (see Annex 3) can be collectively interpreted as follows:

No trust	Very low level of trust	Low level of trust	Medium level of trust	Medium to high level of trust	High level of trust	Very high level of trust
1 - 1.4	1.5 - 2.4	2.5 - 3.4	3.5 - 4.4	4.5 - 5.4	5.5 - 6.4	6.5 -7

Source of verification:

Survey results

Data collection and analysis:

Survey among beneficiary entities and their project partners from donor states, based on standard, anonymous, on-line survey questionnaire (See Annex 3). The survey will be administered via the FMO, at the start and end of each project.

POs/FOs should be able to access (through reports) the anonymized data from the responses for their programmes.

Frequency of reporting:

Annually (in the APR)

Method of calculating the indicator values (baseline, targets and achievements):

<u>Baseline value</u> is calculated on the basis of a survey carried out among the Project Promoters and donor project partners, at the start of every project. As each project is submitted to the FMO, the Project Promoters and donor project partners will be sent a link to complete the survey via the FMO.

<u>Target value</u> is to be set with a view to achieving at least a medium-to-high level of trust at the end of the programme, and an increase on the baseline value once it has been set (i.e. at least 4.5 or above on the scale of 1-7).

<u>Achievements data</u> is calculated on the basis of the survey data carried out among the Project Promoters and donor project partners, at project completion. Project Promoters and dpps will be sent a link to complete the survey once the project is marked as completed in the FMO IT system.

The PO/FO will need to: retrieve the survey data, analyse it and take note of the achievement value.

Achievements data will be available with the following breakdowns: Beneficiary State/Donor State. Guidance on the data reporting is provided in the survey questionnaire (<u>See Annex 3</u>).



23. Level of satisfaction with the partnership

(PA: all programme areas, including ACF funds)

Definition:

'Level of satisfaction' reflects the extent to which partner entities (Project Promoters and donor project partners) are content with the cooperation.

Activities financed by the funds for bilateral relations are **NOT** included in estimation of this indicator.

Unit of measurement:

Individual responses on a scale 1-7 (see Annex 3) can be collectively interpreted as follows:

sa	No atisfaction	Very low level of satisfaction	Low level of satisfaction	Medium level of satisfaction	Medium to high level of satisfaction	High level of satisfaction	Very high level of satisfaction
	1-1.4	1.5-2.4	2.5-3.4	3.5-4.4	4.5-5.4	5.5-6.4	6.5-7

Source of verification:

Survey results

Data collection and analysis:

Survey among beneficiary entities and their project partners from donor states, based on standard, anonymous, on-line survey questionnaire (Annex 3). The survey will be administered via the FMO, at the start and end of each project.

POs/FOs should be able to access (through reports) the anonymized data from the responses for their programmes.

Frequency of reporting:

Annually (in the APR)

Method of calculating the indicator values (baseline, targets and achievements):

<u>Baseline value</u> is calculated on the basis of a survey carried out among the Project Promoters and donor project partners, at the start of every project. As each project is submitted to the FMO, the Project Promoters and dpps will be sent a link to complete the survey via the FMO.

<u>Target value</u> is to be set with a view to achieving at least a medium-to-high level of satisfaction at the end of the programme and an increase on the baseline value, when this is set (i.e. at least 4.5 or above on the scale of 1-7). <u>Achievements data</u> is calculated on the basis of a survey carried out among the Project Promoters and donor project partners, at project completion. Project Promoters and dpps will be sent a link to complete the survey once the project is marked as completed in the FMO IT system.

The PO/FO will need to: retrieve the survey data, analyse it and take note of the achievement value.

Achievements data will be available with the following breakdowns: Beneficiary State/Donor State. Guidance on the data reporting is provided in the survey questionnaire (Annex 3).





24. Share of cooperating organisations that apply the knowledge acquired from bilateral partnership

(PA: all programme areas, including ACF funds)

Definition:

Share of cooperating entities (Project Promoters and Donor project partners), who participated in any joint initiative/activity funded under EEA and Norway Grants 2014-2021 projects, who apply the knowledge acquired from the bilateral partnership.

Activities financed by the funds for bilateral relations are **NOT** included in estimation of this indicator.

Unit of measurement:

Percentage

Who should collect the data:

FMO

Source of verification:

Survey results

Data collection and analysis:

Survey among beneficiary entities and their project partners from donor states, based on standard, anonymous, on-line survey questionnaire (Annex 3). The survey will be administered via the FMO, at the end of each project.

POs/FOs should be able to access (through reports) the anonymized data from the responses for their programmes.

Frequency of reporting:

Annually (in the APR)

Method of calculating the indicator values (baseline, targets and achievements):

Baseline value – Not applicable (N/A).

<u>Target value</u> is to be set with a view to achieve that at least half of the cooperating entities (Project Promoters and Donor State project partners) apply the knowledge acquired from the bilateral partnership.

<u>Achievements data</u> is calculated on the basis of a survey carried out among the Project Promoters and donor project partners, at project completion. Project Promoters and dpps will be sent a link to complete the survey once the project is marked as completed in the FMO IT system.

The PO/FO will need to: retrieve the survey data, analyse it and take note of the achievement value.

Achievements data will be available with the following breakdowns: Beneficiary State/Donor State. Guidance on the data reporting is provided in the survey questionnaire (Annex 3).



25. Number of joint articles submitted to peer-reviewed publications

(May apply to the following PA: 2, 3, other relevant)

Definition:

Articles with co-authors from the Donor State and Beneficiary state partners submitted for publication in a peer-reviewed journal. The articles should be a direct result from cooperation between Beneficiary State and Donor State organisations, funded under EEA and Norway Grants 2014-2021. If submitted to several journals the article is counted only once.

Unit of measurement:

Number

Who should collect the data:

Project Promoters; Programme/Fund Operators

Source of verification:

Proof of submission

Data collection and analysis:

Programme/Fund Operators, based on data provided in the Project Promoters' reports, collect information on the joint (with co-authors from the Donor State and Beneficiary state partners) articles developed and submitted to peer-reviewed publications.

Data should be collected and retained for the programme period allowing for the following breakdowns:

	Title of the Joint article	Journal where it is expected to be published/is published	Donor State partner
Ī	Title 1		
Ī	Title n		

This is a sub-set of core indicator N4 'Number of articles submitted to peer-reviewed publications'

Frequency of reporting:

Annually (in the APR)

Method of calculating the indicator values (baseline, targets and achievements):

The baseline value is '0'. Baseline year is 'N/A'.

<u>Target value</u> is to be established based on the <u>Results Guideline</u> (historical trends, expert judgements, research findings, stakeholder expectations, achievement of similar programmes). Objectives set could also guide establishment of the target value.

<u>Achievements data</u> is reported based on the joint articles submitted for publication in a peer-reviewed journal. The articles are reported only once for the reporting period of their submission.

Number of joint articles per Donor State			Total
Norway	Iceland	Liechtenstein	number





26. Number of jointly registered applications for Intellectual Property Protection

(May apply to the following PA: 1, 2, 3, other relevant)

Definition:

Any application for registration of copyright, industrial design, trademark, patent or community design. The application should be filed jointly by Project Promoters or project partners, with Donor State project partners. The application should be made to a National Patent Office (of Beneficiary State and/or Donor State), or European Patent Office, or third countries' Patent Offices.

Unit	οf	measurement:
UIIIL	vı	illeasuleilleill.

Number

Who should collect the data:

Project Promoters; Programme Operator

Source of verification:

Copies of filed application(s)/registration reference

Data collection and analysis:

Programme/Fund Operators, based on data provided in the Project Promoters' reports, collect information/documents on the number of the joint applications filed for registration of copyright, industrial design, trademark, patent or community design developed as a result of EEA and Norway Grants 2014-2021 support.

Data should be collected and retained for the programme period allowing for the following breakdowns:

Type of application	Patent office	Date of submission	Donor State partner

This is a sub-set of core indicator N3 'Number of registered applications for Intellectual Property Protection'

Frequency of reporting:

Annually (in the APR)

Method of calculating the indicator values (baseline, targets and achievements):

Baseline value is '0'. Baseline year is 'N/A'.

<u>Target value</u> is to be established based on the <u>Results Guideline</u> (historical trends, expert judgements, research findings, stakeholder expectations, achievement of similar programmes). Objectives set could also guide establishment of the target value.

<u>Achievements data</u> is reported based on the jointly registered applications. The applications are reported only once for the reporting period of the application.

Number of jointly regist	Total (number)			
Norway	Norway Iceland Liechtenstein			





27. Number of joint applications for further funding

(PA: all programme areas)

Definition:

Joint applications for further funding submitted to an alternative source of funding to the EEA and Norway Grants. The submission should take place before April 2024.

Who should collect the data:

Project Promoters; Programme/Fund Operators

Unit of measurement:

Number

Source of verification:

Copies of the application for funding

Data collection and analysis:

Programme/Fund Operators, based on data provided in the Project Promoters' reports, collect information on the joint (Beneficiary State/Donor State) applications submitted for further funding.

Data should be collected and retained for the programme period allowing for the following breakdowns:

Source of funding applied for	Date of submission	Donor State partner(s)

Frequency of reporting:

Annually (in the APR)

Method of calculating the indicator values (baseline, targets and achievements):

Baseline value is '0'. Baseline year is 'N/A'.

<u>Target value</u> is to be established based on the <u>Results Guideline</u> (historical trends, expert judgements, research findings, stakeholder expectations, achievement of similar programmes). Objectives set could also guide establishment of the target value.

<u>Achievements data</u> is reported based on the joint applications for further funding. The applications are reported only once for the year/reporting period of their submission.

Number of joint applica	Total (number)		
Norway			



28. Number of joint initiatives in a Beneficiary State or a Donor State, beyond the scope of the programme

(PA: all programme areas)

Definition:

Implemented joint initiatives in a Beneficiary State or a Donor State following on from cooperation of

Beneficiary State/Donor State in joint projects. Joint initiatives could be any activity (except joint application for funding) implemented in cooperation between Beneficiary State and Donor State entities.								
Only initiatives which fall o should be counted.	Only initiatives which fall out of the scope of a particular programme under which the partnership was realised should be counted.							
Only initiatives which do N application for funding are	• •	n for funding should be counted ndicator 27).	(those which involve					
Who should collect the da	ta:							
Project Promoters								
Unit of measurement:								
Number								
Source of verification:								
Project Promoters' records	;							
Data collection and analys	is:							
	nplemented, which fa	•	reports, collect information on r programme (as defined by the					
Data should be collected ar	nd retained for the pr	ogramme period allowing for th	e following breakdowns:					
Joint initiative	Donor State partne	er						
Frequency of reporting:								
Annually (in the APR)								
Method of calculating the	indicator values (bas	eline, targets and achievement	s):					
Baseline value is '0'. Baselin	ne year is 'N/A'.							
	ctations, achievement	esults Guideline (historical trend t of similar programmes). Object						
		d on the joint initiatives. The join	nt initiatives are reported only					
once for the reporting period		•						
Data should be reported to detailed breakdowns can b		llowing breakdowns, and storedd:	in such a way that more					
Number of joint application	ons for further fundin	g per Donor State	Total (number)					
Norway I	celand	Liechtenstein						





29. Number of letters of intent on future collaboration

(PA: all programme areas)

Definition:

Letters of intent on future collaboration, outside the scope of the EEA and Norway Grants support, signed by some of the project partners from a Beneficiary State and a Donor State. The letter should contain detailed and clear information on intended cooperation.

Unit of measurement:

Number

Who should collect the data:

Project Promoters; Programme/Fund Operators

Source of verification:

Copies of letters of intent on future collaboration

Data collection and analysis:

Programme/Fund Operators, based on data provided in the Project Promoters' reports, collect information on the letters of intent signed by project partners in a single project (Beneficiary State and Donor State).

Data should be collected and retained for the programme period allowing for the following breakdowns:

Subject of the letter of intent on future collaboration	Beneficiary state partners	Donor State partners	Donor State

Frequency of reporting:

Annually (in the APR)

Method of calculating the indicator values (baseline, targets and achievements):

Baseline value is '0'. Baseline year is 'N/A'.

<u>Target value</u> is to be established based on the <u>Results Guideline</u> (historical trends, expert judgements, research findings, stakeholder expectations, achievement of similar programmes). Objectives set could also guide establishment of the target value.

<u>Achievements data</u> is reported in numbers based on the signed letters of intent. The letters are reported only once for the reporting period of their signature.

Number of letters of int	Total (number)			
Norway Iceland Liechtenstein				
Torway Tectana				



VI. Bilateral output indicators

30. Number of training courses co-organised by donor state and beneficiary state entities

(PA: all programme areas)

Definition:

Training courses co-organised by Donor State and Beneficiary State entities. Training courses can include workshops, seminars, guided-on-the-job training and lessons. ⁵

Who should collect the data:

Project Promoters; Programme/Fund Operators

Unit of measurement:

Number

Source of verification:

Project Promoters' records

Data collection and analysis:

Project Promoters' records

Frequency of reporting:

Semi-annually (in the APR and September IFR)

Method of calculating the indicator values (baseline, targets and achievements):

Baseline value is '0'. Baseline year is N/A.

<u>Target value</u> is to be established based on the <u>Results Guideline</u> (historical trends, expert judgements, research findings, stakeholder expectations, achievement of similar programmes). Objectives set could also guide establishment of the target value.

<u>Achievements data</u> is reported in numbers based on the jointly organised trainings. The trainings are reported only for the reporting period of their implementation.

49

⁵ Relevant definitions can be found at: http://ec.europa.eu/eurostat/statistics-explained/index.php/Adult_Education_Survey (AES) methodology





31. Number of students from beneficiary states in exchanges

(PA: all programme areas)

Definition:

A student from a beneficiary state in secondary or higher education or PhD student who participated in exchange programmes/activities between the Beneficiary State and a Donor State. Participants are those who completed such programmes/activities. The duration should be longer than five working days to be considered as an "exchange".

as an "exchange".
Who should collect the data:
Project Promoters; Programme/Fund Operators
Unit of measurement:
Number
Source of verification:

Data collection and analysis:

Project Promoters' records

Programme or Fund Operators collect information on the students from the beneficiary state involved in exchange programmes.

Data should be collected and retained for the programme period allowing for the following breakdowns:

Anonymous code of	Host	Gender*		Donor State*		
the student in	Institution	М	F	Norway Iceland Liechten		Liechtenstein
exchange						
Code 1						
Code n						

^{*}boxes should be marked.

Frequency of reporting:

Semi-annually (in the APR and September IFR)

Method of calculating the indicator values (baseline, targets and achievements):

Baseline value is '0'. Baseline year is N/A.

<u>Target value</u> is to be established based on the <u>Results Guideline</u> (historical trends, expert judgements, research findings, stakeholder expectations, achievement of similar programmes). Allocated budgets and priorities/targets set in the specific programmes could also guide establishment of the target value.

<u>Achievements data</u> is reported in numbers based on the students from the Beneficiary State going on exchange to a donor state institution. The students are reported only once for the reporting period of completion of the exchange programme/activity.

Gender of the stu	Total	
Male (number)	(number)	

Donor State					
Norway	Iceland	Liechtenstein			



32. Number of staff from beneficiary states in exchanges

(PA: all programme areas)

Definition:

An employee of a Beneficiary State entity who participated in exchange programmes/activities between the Beneficiary State and a Donor State. Participants are those who completed such programmes/activities. The duration should be longer than five working days to be considered as an "exchange".

ı	Init	Ωf	m	وم	SIIP	'om	_	nt.

Number

Who should collect the data:

Project Promoters; Programme/Fund Operators

Source of verification:

Project Promoters' records

Data collection and analysis:

Programme/Fund Operators, based on data provided in the Project Promoters' reports, collect information on the staff from the beneficiary state in exchange.

Data should be collected and retained for the programme period allowing for the following breakdowns:

Anonymous code of	Institution	Gender*		Donor State*		ō*
the staff in exchange		М	F	Norway	Iceland	Liechtenstein
Code 1						
Code n						

^{*}boxes should be marked.

Frequency of reporting:

Semi-annually (in the APR and September IFR)

Method of calculating the indicator value (baseline and targets):

Baseline value is '0'. Baseline year is N/A.

<u>Target value</u> is to be established based on the <u>Results Guideline</u> (historical trends, expert judgements, research findings, stakeholder expectations, achievement of similar programmes). Allocated budgets and priorities/targets set in the specific programmes could also guide establishment of the target value.

<u>Achievements data</u> is reported in numbers based on the staff from the Beneficiary State going on exchange to a donor state institution. The staff numbers are reported only once for the reporting period in which the exchange programme/activity was completed.

Data should be reported to the FMO with the following breakdowns, and stored in such a way that more detailed breakdowns can be requested if needed:

Gender of the staff in ex	Total	
Male (number)	(number)	

Donor State							
Norway Iceland Liechtenstein							

51

33. Number of students from donor states in exchanges

(PA: all programme areas)

Definition:

A student from a Donor State in secondary, vocational, higher education or PhD student who participated in exchange programmes/activities between the Donor State and a Beneficiary State. Participants are those who completed such programmes/activities. The duration should be longer than five working days to be considered as an "exchange".

Unit of measurement:	
Number	
Who should collect the data:	
Project Promoters; Programme/Fund Operators	
Source of verification:	
Project Promoters' records	

Data collection and analysis:

Programme/Fund Operators, based on data provided in the Project Promoters' reports, collect information on the students from Donor States in exchanges.

Data should be collected and retained for the programme period allowing for the following breakdowns:

Anonymous code of the student in	Institution	Donor State	Gender*			
exchange			М	F		
Code 1						
Code n						

^{*}boxes should be marked.

Frequency of reporting:

Semi-annually (in the APR and September IFR)

Method of calculating the indicator values (baseline, targets and achievements):

Baseline value is '0'. Baseline year is N/A.

<u>Target value</u> is to be established based on the <u>Results Guideline</u> (historical trends, expert judgements, research findings, stakeholder expectations, achievement of similar programmes). Allocated budgets and priorities/targets set in the specific programmes could also guide establishment of the target value.

<u>Achievements data</u> is reported in numbers based on the students from the Donor State going on exchange to a beneficiary state institution. The students are reported only once for the reporting period in which the exchange programme/activity was completed.

Donor State	Gender of the students	Total	
	Male (number)	(number)	
Norway			
Iceland			
Liechtenstein			



34. Number of staff from donor states in exchanges

(PA: all programme areas)

Unit of massuraments

Definition:

An employee of a Donor State entity who participated in exchange programmes/activities between the Donor State and Beneficiary State. Participants are those who completed such programmes/activities. The duration should be longer than five working days to be considered as an "exchange".

one of measurement.	
Number	
Who should collect the data:	
Project Promoters; Programme/Fund Operators	
Source of verification:	
Project Promoters' records	

Data collection and analysis:

Programme/Fund Operators, based on data provided in the Project Promoters' reports, collect information on the staff from the Donor State is exchanges.

Data should be collected and retained for the programme period allowing for the following breakdowns:

Anonymous code of the staff in	Institution	Donor State	Gender*	
exchange			М	F
Code 1				
Code n				

^{*}boxes should be marked.

Frequency of reporting:

Semi-annually (in the APR and September IFR)

Method of calculating the indicator values (baseline, targets and achievements):

Baseline value is '0'. Baseline year is N/A.

<u>Target value</u> is to be established based on the <u>Results Guideline</u> (historical trends, expert judgements, research findings, stakeholder expectations, achievement of similar programmes). Allocated budgets and priorities/targets set in the specific programmes could also guide establishment of the target value.

<u>Achievements data</u> is reported in numbers based on the staff from the Donor State going on exchange to a Beneficiary state institution. The staff numbers are reported only once for the reporting period of completion of the exchange programme/activity.

Donor State	Gender of the staff in ex	Total	
	Male (number)	(number)	
Norway			
Iceland			
Liechtenstein			





35. Number of projects involving cooperation with a donor project partner

(PA: all programme areas)

Definition:

A single project that involves Donor State and Beneficiary State entities. All projects with Donor project partners should be counted. In case a single Project Promoter or Donor partner participates in more than one bilateral project, each project is counted separately.

Unit of measurement:

Number

Who should collect the data:

Project Promoters; Programme/Fund Operators

Source of verification:

Copies of contracts concluded with Project Promoters;

Partnership agreements between Project Promoters and project partners

Data collection and analysis:

Programme/Fund Operators collect data on the projects that involve Donor State and Beneficiary State entities based on the signed contracts. Data needs to be collected and analysed per Donor State. The PO/FO will submit project level information following signature of each project contract.

Frequency of reporting:

Semi-annually (in the APR and September IFR)

Method of calculating the indicator values (baseline, targets and achievements):

Baseline value is '0'. Baseline year is N/A.

<u>Target value</u> is to be established based on the <u>Results Guideline</u> (historical trends, expert judgements, research findings, stakeholder expectations, achievement of similar programmes). Allocated budgets could also guide establishment of the target value.

<u>Achievements data</u> is provided by the PO/FO, based on the implemented projects that involve cooperation with a Donor State partner.

Data will be collected with the following breakdowns, bearing in mind that a single project may have one or more donor project partners, and that donor project partners may be present in more than one project within a programme:

Projects with a Donor	Norway	Iceland	Liechtenstein
State partner	(name of partners)	(name of partners)	(name of partners)
Project 1			
Project 2			
Project n			





36. Number of international networks where partners from Beneficiary States and Donor States participate together

(PA: all programme areas)

Definition:

International networks that involve Donor State and Beneficiary State entities, which are partners in a single project supported by EEA and Norway Grants 2014-2021 programme. Only networks where both Beneficiary State and Donor State partner participate should be counted. Networks where only one of the partners participates should **NOT** be taken into account.

Unit of measurement:

Number

Who should collect the data:

Project Promoters

Source of verification:

Project Promoters' records

Data collection and analysis:

Programme/Fund Operators, based on the Project Promoters' reports, collect data on the international networks where both Donor State and Beneficiary State entities participate.

Frequency of reporting:

Semi-annually (in the APR and September IFR)

Method of calculating the indicator values (baseline, targets and achievements):

Baseline value is '0'. Baseline year is N/A.

<u>Target value</u> is to be established based on the <u>Results Guideline</u> (historical trends, expert judgements, research findings, stakeholder expectations, achievement of similar programmes).

<u>Achievements data</u> is reported in numbers based on the international networks where Beneficiary State/Donor State participate together. The networks are reported only once for the year/reporting period when both Beneficiary State and Donor State became members of the network.



VII. Annexes

Annex 1. Survey question	naire for 'Shar	e of target grou	ıp favou	ırabl	e to g	ende	er equ	uality	,,
Survey carried out by the Proje	ct Promoters.								
Target group for the survey: the population whose attitudes the intervention aimed to change; or a sample of the target group if the group is too large to survey all.									
Baseline value: To be established signature.	ed based on the r	esults of an initial s	urvey to b	e carr	ied ou	t after	proje	ct cont	tract
Achieved value : To be establish implementation.	ned based on the	results of a second	survey to	be car	ried o	ut at tl	ne end	l of pro	oject
Methodology to collect data: It example in person, by telephor way. The survey should be anot	e with the suppor	•							
How to establish the size of the sample: The size of the sample should be established based on the specific population targeted in order to achieve statistically significant results. Usually 95% confidence level and 5% confidence interval are sufficient for statistically significant results. The sample size can be established by the help of some online survey platforms as: https://www.checkmarket.com/sample-size-calculator/ and https://www.surveysystem.com/sscalc.htm Informed consent and data privacy: see the statement below ⁶ , which we suggest including in the survey.									
1. Please indicate your ger	nder:								
Male Female									
Other									
2. In addition to your nation	anality, do you so	olf identify as Roma	2 (antion	al anci	worl				
	onanty, do you se	in-identity as Rollia	i: (option	ai aiis	wei j				
Yes No									
Please indicate, on a sca statements:	ale from 1 to 7, to	what extent you a	gree or d	isagre	e with	each (of the	follow	ing
Completely Mostly	Somewhat	Neither agree	Somew	hat	М	ostly	С	omple	tely
disagree disagree	disagree	nor disagree	agre	е	a	gree		agre	e
1 2	3	4	5			6		7	
				I a	I a	T .	l _		I _
Statement			1	2	3	4	5	6	7
1. Women should be able to c	hoose to work ou	tside of home							
2. Men should take the key de	cisions at home								
3. Equality between men and	women should be	a fundamental righ	nt 🗆						

⁶ "Your participation in this survey is voluntary. If you decide to participate in this survey, you may withdraw at any time. Your responses will be confidential. To help protect your confidentiality, the surveys will not contain information that will personally identify you. Data will be stored in a password-protected electronic format. I understand the statement above and give my consent to participating in the survey."





4.	4. Women and men should receive equal pay for comparable work										
5.	5. Men are better suited for political office than women										
6.	6. Men's equal participation in child raising is important										
7. Tackling inequality between men and women is necessary to establish a fairer society											
Household tasks should be equally shared between a man and a woman											
	ulation: 1: Conv	ert the answ	ers on questions 2	and 5 on the f	ollowing basis:	:					
	1=7	2=6	3=5	4=4	5=3			6=2		7=1	
Step 2: Calculate the average per respondent (= sum of the score from all questions divided by 8) Step 3. Label as "favourable-to-gender-equality" all individual respondents with an average score of 5.5 or more Step 4: Calculate the percent of the favourable-to-gender-equality responses as a ratio of the number of favourable-to-gender-equality respondents to the total number of all respondents (# of favourable respondents divided by total number of all respondents) and then multiplying it by 100											
Sten	iten 5: To provide disaggregated results, count the ratio of favourable-to-gender-equality responses to all responses										

for each of the following demographic groups: 'male', 'female', 'Roma' and 'other ethnic self-identification'.

Annex 2. Survey questionnaire for Awareness of EEA and Norway Grants
Survey to be carried out or commissioned by the NFP .
Target group for the survey: A sample at national level among the general public (18+ years)
Baseline value: To be established based on the results of an initial survey, carried out as soon as possible after MoU signature.
Achieved value : To be established based on the results of a second survey, to be carried out by the end of the last year of the implementation period.
Methodology to collect data : National survey based on sample of general public (18+ years). It is up to the NFP to decide how to collect the information for example in person, by telephone with the support of Computer-assisted telephone interviewing (CATI) or other way. The survey should be anonymous.
How to establish the size of the sample: The size of the sample should be established based on the specific population targeted in order to achieve statistically significant results. Usually 95% confidence level and 5% confidence interval are sufficient for statistically significant results. The sample size can be established by the help of some online survey platforms as: https://www.checkmarket.com/sample-size-calculator/ and https://www.surveysystem.com/sscalc.htm
The survey should be based on the standard questionnaire included in this Guide. However, the questions may be fine-tuned to address topics of particular interest or to take into account the specifics of the national context, e.g. not all countries have Norway Grants, and not all sectors are supported in every country.
Informed consent and data privacy : see the statement below ⁷ , which we suggest including in the survey.
I. <u>Level of awareness about existence of the support</u>
 Are you aware of any financial support for your country coming from European countries outside the EU?
Yes, I am aware
No, I am not aware
2. Have you heard about the EEA and Norway Grants?
Yes, I have
No, I have not
3. From the following list, please mark all countries that are donors under the EEA and Norway Grants
Iceland
Norway
Ireland
Liechtenstein
Luxembourg


⁷ "Your participation in this survey is voluntary. If you decide to participate in this survey, you may withdraw at any time. Your responses will be confidential. To help protect your confidentiality, the surveys will not contain information that will personally identify you. Data will be stored in a password-protected electronic format. I understand the statement above and give my consent to participating in the survey."

Culture

Research

Transport

The Netherlands			
Sweden			
Switzerland			
All EU Member States		\perp	
Other countries			
Cute. countries			
4. Have you seen any of the logos below (please	tick the logos you re	ecognise):	
Iceland Norway Liechtenstein Norway Norway grants grants			
eea grants			
norway grants			
5. Have you ever taken part in a project support EEA and Norway Grants indirectly?	ed by the EEA and N	orway Grants, or	benefitted from the
Yes, I have taken part directly in a project supported by Norway Grants	the EEA and/or		
Yes, I have benefitted indirectly from the EEA and Norw	vay Grants		-
No	•]
I do not know			
II. Specific areas of support			
Are you aware of support in any of the following a	areas being provided	by the EEA and	Norway Grants?
Areas of support	Yes	No	
Environment and climate change			
Renewable energy			
Business innovation			1
Civil society (e.g. programmes for NGOs)			1
Health		1	



III. <u>Communication channels</u>

6. How did you learn about the EEA and Norway Grants?

Media	Check one or more of the channels
	below
Website(s)	
Social media (e.g. Facebook, Twitter)	
TV	
Radio	
National newspapers	
Local newspapers	
Workplace, professional contacts, training	
Private conversations, socialising	
Billboards	
Information materials, e.g. leaflets, brochures	
Colleagues, friends	

Calculation:

All respondents who answered positively to any of the questions 2, 4 or 5 should be counted as being aware of the EEA and Norway Grants.

The NFPs report the number of all respondents to the survey as well as the respondents who answered positively to any of the questions 2, 4 or 5 (those who are aware of the EEA and Norway Grants). The percentage of the respondents who are aware of the EEA and Norway Grants is calculated as a ratio between the respondents who answered positively to any of the questions 2, 4 or 5 and the total number of respondents.

For further analyses the respondents should be grouped on the basis of the answers to Question 5 in two groups: (1) that took part or benefited from EEA and Norway Grants support and (2) that have not directly participated in any programme.

Annex 3. Survey questionnaire for Bilateral outcome indicators:

- 1. Level of trust between cooperating entities in Beneficiary States and Donor States;
- 2. Level of satisfaction with the partnership

Survey carried out by the FMO

3. Share of cooperating organisations who apply the knowledge acquired from bilateral partnership

Target group for	r the survey: Proj	ject promoters an	d their don	or proje	ct partn	ers.				
donor project pa	artners, at the sta	calculated on the art of every projec tners will be sent	ct. As each p	roject i	s submit	ted to t	he FMO	, the Pr	oject	s and
Achieved value:	To be establishe	d based on the re	sults of the	survey	at the er	nd of the	e projec	t.		
via the FMO IT s sent a link to con system.	ystem, at the sta mplete the surve	indard, anonymor rt and end of eacl y once the project acy: see the state	n project. Pr t is submitte	oject Pi ed, resp	romoter: ectively	s and do marked	onor pro as com	ject par pleted i	tners w n the FN	ill be
1. Please i	ndicate whether	you are benefici	ary state en	tity or	donor st	ate part	tner			
Answer										
Beneficiary sta	te Project Promo	ter								
Donor state pr	oject partner									
		e from 1 to 7 you	<u>-</u>							
Completely	Mostly	Somewhat	Neither a	_	Some		Mos	•	Comp	
disagree 1	disagree 2	disagree 3	nor disag	jree	agr 5		agr 6		agr 7	
	t – start of the p		<u> </u>							
Statement:				1	2	3	4	5	6	7
I believe our B reliable	eneficiary State/	Donor State part	ner will be							
	•	be committed t	to sharing							
knowledge and resources I believe our partner will be dedicated to our joint project										
,	t – end of the pr	-	т ргојсес	<u> LJ</u>	<u> LJ</u>					
Statement:	t – end of the pr	oject		1	2	3	4	5	6	7
I believe our Be reliable	eneficiary State/D	onor State partne	er has been							
		_								

61

⁸ "Your participation in this survey is voluntary. If you decide to participate in this survey, you may withdraw at any time. Your responses will be confidential. To help protect your confidentiality, the surveys will not contain information that will personally identify you. Data will be stored in a password-protected electronic format. I understand the statement above and give my consent to participating in the survey."





I believe our partner has been committed to sharing							
knowledge and resources	Ш	Ш					Ш
I believe our partner has been dedicated to our joint project							
2.3 Level of satisfaction with the partnership – start of project							
Statement:	1	2	3	4	5	6	7
	_	_		-			-
We expect to benefit from the cooperation with our							
partner, e.g. by sharing experience, knowledge, know-how							
and technology and working together for joint results							
We expect to be satisfied with our partner's contribution to							
our joint project							
2.4 Level of satisfaction with the partnership – end of project							
Statement:	1	2	3	4	5	6	7
	_	_		-			-
We have benefitted from the cooperation with our partner,							
e.g. by sharing experience, knowledge, know-how and							
technology and working together for joint results							
We are satisfied with our partner's contribution to our joint							
project	Ш		Ш				Ш
We would like the partner dialogue and cooperation to be		1 1 1					
 maintained beyond the participation in this programme Does your organisation apply the acquired knowle EEA/Norway grants funded project in its activities? – 	end of	project	d/or ex	perience	e under	the	
maintained beyond the participation in this programme 3. Does your organisation apply the acquired knowledge.	end of		d/or ex	perience	e under	the	
 maintained beyond the participation in this programme Does your organisation apply the acquired knowle EEA/Norway grants funded project in its activities? – 	end of	project		perience	e under	the	
3. Does your organisation apply the acquired knowledge. Statement: My organisation applies the acquired knowledge, skills and/or experience gained under the	end of	project swer		perience	e under	the	
 3. Does your organisation apply the acquired knowled EEA/Norway grants funded project in its activities? – Statement: My organisation applies the acquired knowledge, 	Ans Yes	project swer , it does		perience	e under	· the	
3. Does your organisation apply the acquired knowledge. Statement: My organisation applies the acquired knowledge, skills and/or experience gained under the	Ans Yes	project swer		perience	e under	r the	
3. Does your organisation apply the acquired knowledge. Statement: My organisation applies the acquired knowledge, skills and/or experience gained under the	Ans Yes No,	project swer , it does		perience	e under	· the	
3. Does your organisation apply the acquired knowled EEA/Norway grants funded project in its activities? — Statement: My organisation applies the acquired knowledge, skills and/or experience gained under the EEA/Norway grants funded project, in its activities	Ans Yes No,	project swer , it does		perience	e under	the	
3. Does your organisation apply the acquired knowled EEA/Norway grants funded project in its activities? — Statement: My organisation applies the acquired knowledge, skills and/or experience gained under the EEA/Norway grants funded project, in its activities Calculation of results — please note, this will be done by the File Steps 1-4 apply to Bilateral outcome indicators 1 and 2	Ans Yes No,	wer , it does it does	not				
3. Does your organisation apply the acquired knowled EEA/Norway grants funded project in its activities? — Statement: My organisation applies the acquired knowledge, skills and/or experience gained under the EEA/Norway grants funded project, in its activities Calculation of results — please note, this will be done by the Fileston.	Ans Yes No,	wer , it does it does	not				ased on
3. Does your organisation apply the acquired knowled EEA/Norway grants funded project in its activities? — Statement: My organisation applies the acquired knowledge, skills and/or experience gained under the EEA/Norway grants funded project, in its activities Calculation of results — please note, this will be done by the Flatest 1-4 apply to Bilateral outcome indicators 1 and 2 Step 1: Calculate the average per sub-questions 2.1/2.2 (level)	Ans Yes No,	roject wer , it does it does	not	level of	satisfac	tion) ba	
3. Does your organisation apply the acquired knowledge EEA/Norway grants funded project in its activities? — Statement: My organisation applies the acquired knowledge, skills and/or experience gained under the EEA/Norway grants funded project, in its activities Calculation of results — please note, this will be done by the Flosteps 1-4 apply to Bilateral outcome indicators 1 and 2 Step 1: Calculate the average per sub-questions 2.1/2.2 (level the answers received.	Ans Yes No, MO: of trus e project	t) and 2	not 3/2.4 (ers, base	level of	satisface inform	ation) ba	athered
3. Does your organisation apply the acquired knowledge EEA/Norway grants funded project in its activities? — Statement: My organisation applies the acquired knowledge, skills and/or experience gained under the EEA/Norway grants funded project, in its activities Calculation of results — please note, this will be done by the Flatense 1-4 apply to Bilateral outcome indicators 1 and 2 Step 1: Calculate the average per sub-questions 2.1/2.2 (level the answers received. Step 2: Distinguish between Project Promoters and Donor State through Question 1.	Ans Yes No, MO: of trus e project or BS res	t partners and disponder	not 3/2.4 (ers, base ivide the	level of ed on the e sum b mn B in he sum	satisface inform by the to the tab	ation) ba ation ga otal nun le below otal nur	nthered onber of v). onber of
3. Does your organisation apply the acquired knowled EEA/Norway grants funded project in its activities? — Statement: My organisation applies the acquired knowledge, skills and/or experience gained under the EEA/Norway grants funded project, in its activities Calculation of results — please note, this will be done by the File Steps 1-4 apply to Bilateral outcome indicators 1 and 2 Step 1: Calculate the average per sub-questions 2.1/2.2 (level the answers received. Step 2: Distinguish between Project Promoters and Donor States through Question 1. Step 3: Add all the average individual scores from project proproject promoter respondents. This yields the average score for Step 4: Add all the average individual scores from donor project.	Ans Yes No, MO: of trus e projec omoters or BS res ct partner	t) and 2 t partners and disponders and os responders	not 3/2.4 (.rs, base ivide the its (colu divide t ndents (level of ed on the e sum b mn B in he sum	satisface inform by the to the tab	ation) ba ation ga otal nun le below otal nur	nthered onber of v). onber of



Indicator	Beneficiary State	Donor project	Overall score
	Project Promoter score	partner score	
A	В	С	D
Level of trust between cooperating entities	= average score for 2.1	=average score for	=(B+ C)/2
in Beneficiary States and Donor States	or 2.2	2.1 or 2.2	
Level of satisfaction with the partnership	=average score for 2.1	=average score for	=(B+ C)/2
	or 2.2	2.1 or 2.2	

Steps 5-6 apply to Bilateral outcome indicator 3

Step 5: Calculate separately the number of the Project Promoters and Donor State project partners who answered 'Yes' to question 3.

Step 6: On indicator 3, data should be analysed/reported allowing for the following breakdowns:

	Beneficiary state Project Promoter who answered 'Yes' to Question 3	Donor project partners, who answered 'Yes' to Question 3	Total number of responding entities from the Beneficiary State	Total number of responding entities from Donor States
Α	В	С	D	E
Responses (#)				
Share of cooperating organisations who apply the knowledge acquired from bilateral partnership	=B/D*100	=C/E*100	Overall total = (B+C)/(D+E)*100	

The following is proposed for interpreting the results of the level of trust and level of satisfaction as follows:

No trust	Very low level of trust	Low level of trust	Medium level of trust	Medium to high level of trust	High level of trust	Very high level of trust
1-1.4	1.5-2.4	2.5-3.4	3.5-4.4	4.5-5.4	5.5-6.4	6.5-7

No satisfaction	Very low level of satisfaction	Low level of satisfaction	Medium level of satisfaction	Medium to high level of satisfaction	High level of satisfaction	Very high level of satisfaction
1-1.4	1.5-2.4	2.5-3.4	3.5-4.4	4.5-5.4	5.5-6.4	6.5-7



VIII. Glossary

This section of the Guidance provides definitions of the common terms used in the document and lists the programme areas supported.

Approprieschip	Systematic training which alternates periods spent at the workplace and in an
Apprenticeship	educational institution or training institution. The apprentice is contractually linked to the employer and receives remuneration (wage or allowance). The employer assumes responsibility for providing the apprentice with training leading to a specific occupation.
	Definition based on the CEDEFOP terminology - http://www.cedefop.europa.eu/en/publications-and-resources/publications/4117
Awareness raising campaign	Planned series of coordinated communication activities that are realised to achieve a common goal, for a defined target group and are conducted in a defined period of time. Awareness raising campaigns should have a common subject of communication activities and a common message. A single project could encompass more than one awareness raising campaign, but the subject and the goals of the campaigns must be clearly defined and distinguished. A single communication activity (i.e. single event, advertisement, announcement(s) in social media etc. is not considered as a campaign, but as part of one, and must not be counted separately).
Domestic and gender- based violence	Domestic violence is physical, sexual, psychological or economic violence that occurs within the family or domestic unit or between former or current spouses or partners, whether or not the perpetrator shares or has shared the same residence with the victim.
	Gender-based violence is violence based on the (perceived) gender of the victim, which results in, or is likely to result in, physical, sexual, psychological or economic harm or suffering, including threats of such acts, harassment, coercion or arbitrary deprivation of liberty, whether occurring in public or in private life. The term is often used synonymously with the term violence against women, but the <i>gender-based</i> aspect of the concept serves to highlight the fact that violence against women is an expression of power inequalities between women and men.
	Although not exclusive to women and girls, domestic and gender-based violence principally affect them across all cultures.
European Qualification Framework	For more information on the framework, please, visit: https://ec.europa.eu/ploteus/en/content/descriptors-page
Non-governmental organisation (NGO)	A non-profit, voluntary organisation established as a legal entity, having a non-commercial purpose, independent of local, regional and central government, public entities, political parties and commercial organisations. This definition is taken from Chapter 7.1 of the Manual for Fund Operators of the Active Citizens Funds. The term 'Civil Society Organisations' (CSOs) is broader than NGOs and may encompass
	other groups, including informal groups.
Significantly improved product or technology	Significant improvements can be found in technical specifications, components and materials, incorporated software, user friendliness or other functional characteristics.
Small and medium sized Enterprises (SMEs)	Enterprises which employ fewer than 250 persons and which have an annual turnover not exceeding EUR 50 million, and/or an annual balance sheet total not exceeding EUR 43 million (Commission Recommendation of 6 May 2003 concerning the definition of micro, small and medium-sized enterprises (2003/361/EC), http://eurlex.europa.eu/LexUriServ/LexUriServ.do?uri=CELEX:32003H0361:EN:HTML





Training	Organised learning activity aimed at imparting information in order to improve the recipient's knowledge or skills (e.g. courses, workshops or seminars, guided on-the-job training or lessons).
Unaccompanied asylum-seeking minor	A person under the age of 18 years, who arrives in a Beneficiary State without his/her parents or others with parental responsibility, and applies for protection (asylum).
Vocational education and training	Education and training which aims to equip people with knowledge, know-how, skills and/or competences required in particular occupations or more broadly on the labour market. Definition according to CEDEFOP terminology - http://www.cedefop.europa.eu/en/publications-and-resources/publications/4117
Work-based learning	Acquisition of knowledge and skills through carrying out – and reflecting on – tasks in a vocational context, either at the workplace or in a Vocational Education and Training institution.
	Definition according to CEDEFOP terminology - http://www.cedefop.europa.eu/en/publications-and-resources/publications/4117